

## IN THIS ISSUE

WORDS FROM THE CEO	3
2025 AMERICAN BOARD OF PATHOLOGY LEADERSHIP	5
Board of Trustees	5
Dylan V. Miller, MD Joins ABPath Board	6
ABPath Speakers Bureau	7
MEET OUR STAFF (John Lemke)	9
ABPath Staff	9
ABPATH NEWS & HIGHLIGHTS	
Content Specifications for Certification Exams	10
Guidelines and Key Manuscripts	
2022-23 Practice and Training Survey—Pediatric Pathology Fellowship Summary	11
Release of 2023 Annual Report	12
COLLABORATIVE PARTNERSHIPS	13
Our Cooperating Societies	
New Cooperating Society Members	14
VOLUNTEER APPRECIATION	15
2024 Test Development and Advisory Committees	15
Continuing Certification (CC) Advisory Committee	17
Resident and Fellow Advisory Committee	
ABPCL Item Writers	18
PREPARING FOR BOARD CERTIFICATION EXAMS	19
Helpful Exam Resources	19
Before the Exam	
TRAINING PROGRAMS INFORMATION AND RESOURCES	21
Program Performance Reports	21
ABPath Booklet of Information	21
Resident Orientation Presentation	
Histology Primer	
Honor Code and Professionalism	
CONTINUING CERTIFICATION PROGRAM (CC) UPDATES	
New Diplomates	
CC Program Reminders	
ABMS AND CERTIFICATION INNOVATION	
EXAMINATION PERFORMANCE OVERVIEW	
Primary Certification Examinations	
Subspecialty Certification Examinations	25
EXAMINATION DATES FOR 2025	27
FEEDBACK WELCOME	27
CONTACT ABPATH	28

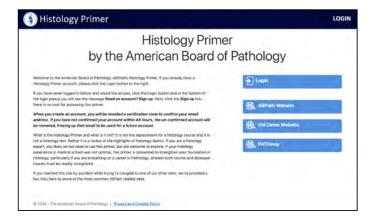


Gary Procop, MD, MS, MEd Chief Executive Officer

## **WORDS FROM THE CEO**

#### Milestones Met, Progress Made, and Future Directions

The American Board of Pathology (i.e., ABPath or the Board), under the thoughtful guidance of a diverse group of Trustees, has reached several milestones that deserve special mention. In addition to providing high-quality, psychometrically-sound assessments of candidates, the ABPath has done much to remove the veil of uncertainty regarding what is important for certification, and to help guide individuals in their preparations for assessment. Milestones that have been met include the publication of the *Histology Primer*, the inclusion of term changes and *Guidelines* and *Key Manuscripts* on the ABPath Website, and the publication of the draft version of the *ABPath Content Specifications*.



I do not believe that anyone would argue against the importance of strong foundational knowledge and skills onto which professional development (i.e., scaffolding) can occur. The ABPath Histology Primer (i.e., the Primer) was built primarily for incoming first-year residents, to help strengthen the foundational histologic knowledge and skills necessary for anatomic pathology training. The Primer went live early in 2024 and many program directors have incorporated it into their training programs, often in the "bootcamps" that are undertaken early in the academic year. To date, there are over 2,600 registered users of the Primer. ABPath was pleased to provide this free learning tool to support program directors and trainees; it is also free to medical students or any other learner interested in this space. Increasing transparency has been another significant effort of the Board.

There are longstanding blueprints for every examination given by ABPath. Although useful, these are very high-level views of the proportion of the content that will be delivered in the various examinations. Recent term changes, Guidelines and Key Manuscripts, and the publication of ABPath Content Specifications are initiatives that provide further guidance regarding the content ABPath deems relevant for certification and a safe and effective practice. Transparently communicating term changes helps to ensure that individuals do not erroneously answer a question simply because of a term change; this enhances the validity of our assessments. The Guidelines and Key Manuscripts are important, up-to-date ref-

erences that are useful not only for candidates preparing for their examinations but also for diplomates in practice to stay current. The year 2024 ended with the publication of the draft version of the extensive ABPath Content Specifications for all of our assessments. These will provide guidance for residents and fellows during training and for candidates as they prepare for certification exams.

#### **Terminology Changes for 2025**

The following terms may be seen on board certification exams and were updated to reflect changes in current guidelines. Terms are listed alphabetically by old term.

Old Term: Term was used in 2024 exams and prior.	New Term: Term will be used in 2025 exams and going forward.
Hürthle cell neoplasm (thyroid questions only)	oncocytic cell neoplasm
Monkey pox	Mpox
pituitary adenoma	PitNET/adenoma
sloughing esophagitis	esophagitis dissecans superficialis
thrombotic thrombocytopenia (TTP)	thrombotic thrombocytopenic purpura (TTP)

#### **Terminology Changes for 2024**

Old Term: Term was used in 2023 exams and prior.	New Term: Term will be used in 2024 exams and going forward.
abused	misused
alcoholic	person with alcohol use disorder
alcoholism	alcohol use disorder
allergic esophagitis	eosinophilic esophagitis
angiolymphoid hyperplasia with eosinophilia	epithelioid hemangioma

As we enter the New Year, we carry forward the resolutions and projects from previous years. We continue to optimize and strengthen the ABPath Continuing Certification program. The quality assessment and quality improvement initiatives of the ABPath Continuing Certification Program is almost complete. These process improvements will help to ensure that the content present in ABPath CertLink is current and relevant to practice. New opportunities, including the use of large language models, are being explored that will facilitate the introduction of new and recently published material into the ABPath CertLink program. The Trustees will continue to explore in-training assessment possibilities, with the first pilot scheduled for this year. Finally, the Board will continue its exploration of alternate forms of assessment, particularly those that will more directly measure competency and to explore alternate methods of assessment, particularly those that address the assessment of competency.

Gary W. Procop, MD, MS, MEd

**ABPath CEO** 

# 2025 AMERICAN BOARD OF PATHOLOGY LEADERSHIP

The American Board of Pathology (ABPath) announced its 2025 Board of Trustees and the election of the Executive Committee.

# Board of Trustees



**Pictured from left to right: front row**—Ritu Nayar, MD; Mark K. Fung, MD, PhD; Barbara A. Sampson, MD, PhD; Mohiedean Ghofrani, MD, MBA; Kathleen G. Beavis, MD; Julie D. Kingery, MD; Jennifer Laudadio, MD

Back row— Javarro Russell, PhD; Dylan V. Miller, MD; Jeffrey D. Goldstein, MD; Matthew J. Wasco, MD; Edward R. Ashwood, MD; ABPath CEO Gary W. Procop, MD, MS, MEd; James R. Cook, MD, PhD

The newly elected Executive Committee includes:

Congratulations to the following Trustees who were re-elected to additional terms as Trustees:

Kathleen G. Beavis, MD to a 3nd term Jeffrey D. Goldstein, MD to a 4th term Ritu Nayar, MD to a 4th term

In addition to the Officers, Trustees of the American Board of Pathology are:

Edward R. Ashwood, MD, Aurora, CO James R. Cook, MD, PhD, Cleveland, OH Jeffrey D. Goldstein, MD, Los Angeles, CA Julie D. Kingery, MD, Gainesville, FL Jennifer Laudadio, MD, Little Rock, AR Dylan V. Miller, MD, Salt Lake City, UT Ritu Nayar, MD, Chicago, Il Javarro Russell, PhD, Richmond, VA

We would also like to express appreciation for the valuable contributions of Eric Glassy, MD, who completed his term in 2024. Dr. Glassy's expertise in digital pathology and emerging technologies has greatly contributed to advancing board certification in pathology. ABPath president, Dr. Barbara Sampson, presented Dr. Glassy with his Trustee Resolution at the Fall 2024 Board of Trustees meeting.

For a complete list of Trustees and their biographical information visit https://abpath.org/board-of-trustees/.



Dylan V. Miller, MD

## Dylan V. Miller, MD Joins ABPath Board

The Trustees of the American Board of Pathology welcomed Dr. Dylan V. Miller to serve on the Board of Trustees. His term began January 1, 2025.

Dr. Miller is a Professor of Pathology at the University of Utah School of Medicine and the Director of Anatomic Pathology at Intermountain Central Laboratory, which serves Intermountain Healthcare's multistate hospital system. He practices with a private group at Intermountain Medical Center in Salt Lake City. Dr. Miller earned his MD from the University of Utah School of Medicine and completed his residency and surgical pathology fellowship at the Mayo Clinic in Rochester, MN. Dr. Miller is board-certified in Anatomic and Clinical Pathology and is participating in the Continuing Certification Program. As a Trustee, he will serve as Vice Chairperson, Joint Policy Committee for Dermatopathology and Vice Chairperson of the Dermatopathology Test Development and Advisory Committee.

Dr. Miller is widely published, particularly in cardiovascular, transplant, and autopsy pathology. He has authored numerous book chapters and co-edited textbooks on cardiovascular and hospital autopsy pathology. He currently serves as President of the Utah Society for Pathology, Chair of the CAP Immunohistochemistry Committee, and previously chaired the CAP Autopsy Committee. He is also the Secretary of the Society for Cardiovascular Pathology.



Dr. Ritu Nayar at Houston Methodist Hospital

## **ABPath Speakers Bureau**

ABPath's strong leadership is complemented by meaningful engagement and connections with the pathology community through our extensive outreach efforts.

In 2023, the Trustees Speakers Bureau program was redesigned and relaunched to directly engage with pathology training programs. ABPath Trustees or the ABPath CEO visit programs either in person or virtually to provide an overview of the Board, updates on Board initiatives, and answer questions about board certification. The goal is to visit each program once every four years in an effort to connect with each resident before their completion of training. Programs will be contacted by the Board to schedule presentations.

ABPath Trustees and CEO had the pleasure of visiting the following programs since its reintroduction in 2023:



Dr. Ritu Nayar at University of Alabama

Baylor College of Medicine
Beth Israel Deaconess MC/Harvard
Case Western Reserve University (MetroHealth)
Emory University
Los Angeles County-Harbor-UCLA Med Center
Loyola University
Mass General Brigham

Mayo Clinic College of Medicine (Rochester)

McGaw Medical Center of Northwestern

MedStar Health/Georgetown University Hospital

Methodist Hospital (Houston)

Oregon Health Sciences University

Pennsylvania Hospital of the University of Pennsylvania Health System

Rutgers New Jersey Medical School

Rutgers Robert Wood Johnson Medical School

Stony Brook Medicine/University Hospital

SUNY Health Science Center at Brooklyn

SUNY Upstate Medical University

UCLA David Gefen School of Medicine/UCLA Medical Center

University at Buffalo

University of Alabama Medical Center

University of Arkansas for Medical Sciences

University of California (Irvine)

University of Chicago (Northshore)

University of Chicago

University of Colorado Denver

University of Florida

University of Kansas Medical Center

University of Massachusetts

University of Minnesota

University of Mississippi Medical Center

University of Pennsylvania Health System

University of South Alabama

University of Southern California/LAC+USC MC

University of Texas Southwestern Medical School

University of Toledo

University of Vermont Medical Center

**University of Washington** 

Zucker School of Medicine at Hofstra/Northwell at Lenox Hill Hospital Program

Zucker School of Medicine at Hofstra/Northwell at Staten Island University Hospital



Dr. Barbara Sampson at Beth Israel Deaconess Medical Center



Dr. Barbara Sampson at SUNY Health Science Center at Brooklyn



Dr. Eric Glassy at Perelman School of Medicine, University of Pennsylvania



Dr. Jennifer Laudadio at University of Arkansas for Medical Sciences.



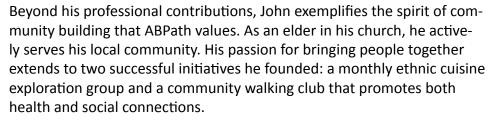
Dr. Jeffrey Goldstein at UCLA David Geffen School of Medicine.

## **MEET OUR STAFF**



Behind every successful certification program are dedicated professionals who make it all possible. We would like to introduce John Lemke, our Continuing Certification Coordinator, whose work ensures our diplomates receive dedicated support throughout their certification journey.

As the Continuing Certification (CC) Program Coordinator since August 2016, John applies his analytical background in Economics and MBA education to manage the program's operations. He oversees the implementation of Board CC policies while maintaining communication with our diplomates about CC Program requirements and deadlines.



A self-described "history buff" and Formula 1 racing enthusiast, John's wide range of interests shapes his approach to problem-solving and diplomate support at ABPath.



John Lemke Continuing Certification Coordinator

## **ABPath Staff**



Pictured from left to right:

**Front row:** Mary Pyfrom, Geri Wills, Renee Holder, Anthony Schlinsog, Ty McCarthy, Dr. Gary W. Procop, Josie Santos, Kasey Williamson, Gabriela Lago,

**Back row:** Colette Earnest, John Lemke, Tyler Sandersfeld, Nick Parrucci, Lily Veith,

Alissa Eagle, Amanda Zombro, Bonnie Woodworth

## **ABPATH NEWS & HIGHLIGHTS**

Building on our commitment to supporting pathologists throughout their careers, we continue to expand our resources for exam candidates and diplomates.



## **Content Specifications for Certification Exams**

In November, the first drafts of the comprehensive Content Specifications documents were released for public review. We want to thank the pathology community for taking the time to share your valuable feedback. The feedback we received during the public comment period is being carefully compiled and forwarded to the respective Test Development and Advisory Committees (TDACs) for review and final editing. This collaborative approach reflects our commitment to an inclusive review of certification materials and our deep appreciation of our stakeholders as essential partners in the certification process.

Many of the Member Boards of the American Board of Medical Specialties have detailed content guidance documents for residents and fellows preparing for certification and practice. Following this established practice, ABPath developed these guiding documents to support pathology trainees in their preparation for certification and practice.

This initiative represents over eighteen months of dedicated work by the Test Development and Advisory Committees, Trustees, and ABPath Staff. We thank these incredible volunteers for their time and expertise. We encourage residents and fellows to use the Content Specifications as a general study guide for the 2025 certification exams but recognize this is not the final version of the documents.

## **Guidelines and Key Manuscripts**

In November, we introduced a new resource for pathologists on the ABPath website, *Guidelines and Key Manuscripts*. This curated collection offers essential references and guidelines across various pathology subspecialties, supporting both trainees and practicing pathologists in their studies and practice.

This collection is assembled by the American Board of Pathology, with input from its Test Development and Advisory Committees and Cooperating Societies, and reflects resources that may be particularly valuable for professional development. Please note that these materials are offered as potentially beneficial resources and do not constitute endorsements by the ABPath. While textbooks are generally excluded, a few exceptions are included.

We invite you to explore the Guidelines and Key Manuscripts page and incorporate these resources into your continuing education. If you have suggestions for other guidelines or manuscripts that may be useful to include, please contact us at Questions@abpath.org.

Access the new Guidelines and Key Manuscripts page here.

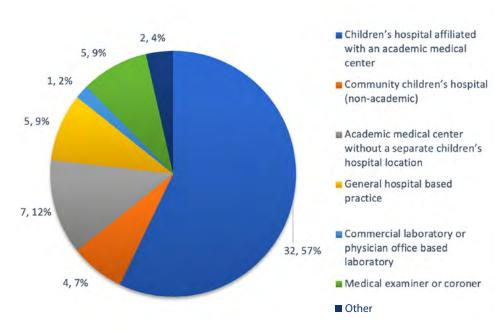
# 2022-23 Practice and Training Survey—Pediatric Pathology Fellowship Summary

Understanding the evolving landscape of pathology training helps us better serve our community, as evidenced by our latest survey findings. The 2023 edition of the American Board of Pathology's (ABPath's) Practice and Training Survey was completed by 56 respondents who indicated that they had finished a pediatric pathology fellowship, with most holding a Pediatric Pathology (PP) Subspecialty certification.

Respondents were first asked about their current primary practice settings, as illustrated in the pie chart below, which displays the number and percentage of respondents in each setting.

Notably, general pediatric pathology emerged as the practice area most likely to comprise at least half of one's professional time.

#### **Primary Practice Settings of Pediatric Pathology Fellows**



The survey delved into various training aspects, beginning with placental and perinatal pathology. Most respondents said this training was integrated into the broader fellowship curriculum. Most respondents participated in more than 20 fetal exams, while no respondents claimed to have never participated in a fetal exam, and they agreed that they saw enough fetal and placental cases to adequately prepare them for professional practice. Similar patterns emerged in pediatric neuropathology training where most respondents indicated that this training was integrated into the respondents' other training. Although, most respondents participated in at least ten pediatric neuropathology intraoperative consultations during their fellowship training; they disagreed that they saw enough pediatric neuropathology cases to prepare them for practice.

Autopsy training showed more positive outcomes. Most respondents said they were provided with the ACGME requirement of 40 pediatric autopsies, presented autopsy cases to at least one autopsy review multidisciplinary conference, and felt they performed enough pediatric autopsies to prepare them for practice.

When asked about potential gaps in their fellowship training, the majority of respondents did not identify any areas of their pediatric pathology fellowship training that were insufficient to prepare them for their current professional activities in pediatric pathology. However, a few specific areas were identified as potentially needing more attention, including:

- Independent sign out
- Exposure to tumors, bone, soft tissue and lymphomas
- FNA smear preparation and adequacy assessment
- Interpretation of electron microscopy.

## **Release of 2023 Annual Report**

In July 2024, we released the American Board of Pathology's 2023 Annual Report.

This comprehensive report showcases the program highlights and accomplishments of the past year, 2023 exam results, and a listing of ABPath volunteers and diplomates certified with their primary certification in 2023. Explore the full report to celebrate the dedication and achievements within the pathology community.

Read the 2023 Annual Report here.

## **COLLABORATIVE PARTNERSHIPS**

#### LIST OF SOCIETIES

Academy of Clinical Laboratory Physicians and Scientists

American Association of Neuropathologists

American Medical Association Pathology Section Council

> American Society for Clinical Pathology

American Society of Dermatopathology

American Society for Investigative Pathology

American Society of Cytopathology

Association for the Advancement of Blood and Biotherapies

Association for Molecular Pathology

Association for Pathology Informatics

Association of Directors of Anatomic and Surgical Pathology

> Association for Academic Pathology

College of American Pathologists

National Association of Medical Examiners

Society for Cardiovascular Pathology

Society for Hematopathology

Society for Pediatric Pathology

United States and Canadian Academy of Pathology

## **Our Cooperating Societies**

The strength of our certification programs relies not only on internal excellence but also on robust partnerships with Cooperating Societies across the pathology community.

There are 18 Cooperating Societies that ABPath collaborates with to identify and address issues of importance to the profession of pathology. Through these valuable relationships, our Cooperating Societies support diplomates in their life-long learning and improvement in practice, their participation in Continuing Certification, and documenting their participation in educational and quality assessment activities.















Society for Hematopathology









Association of Directors of Anatomic and Surgical Pathology

Cytopathology



Association for the Advancement of Blood & Biotherapies





The ABPath would like to especially thank the AAPath, ASCP, CAP, and USCAP for their support of ABPath exhibit booths at their annual meetings. Be sure to visit us at the next meeting!

Last May, ABPath invited our Cooperating Societies to join our annual Spring meeting for an opportunity to collaborate and discuss important topics. This year's meeting was focused on competency-based assessment in pathology. We appreciate the valuable feedback of our partners to help shape the future of assessment for board certification.

## **New Cooperating Society Members**

We would like to welcome the *Association for Pathology Informatics* (API) and the *Society for Cardiovascular Pathology* (SCVP) as the most recent additions of the Cooperating Societies with the ABPath.

The API is a not-for-profit organization that seeks to advance pathology informatics. Pathology Informatics has been increasing in importance as the demand for, and development of, information systems and technology continue to address healthcare industry needs. Beginning with the collection, processing, and analysis of patient specimens, the field of pathology, as a whole, generates significant amounts of data that require careful interpretation and reliable distribution to fulfill the core mission of supporting patient care.

The SCVP is devoted to the advancement of the study of cardiovascular disorders. Founded in 1985, the society has grown from a small collaborative group to a leading interdisciplinary organization, bringing together physicians and scientists. Its members are united by a shared commitment to advancing the study of cardiovascular disease, and establishing cardiovascular pathology as a critical and dynamic medical specialty through collaborative research, education, and professional exchange.







## **VOLUNTEER APPRECIATION**

None of our achievements would be possible without the dedication of our volunteers, who deserve special recognition. Volunteers for the AB-Path contribute their time and expertise in support of our mission and promote excellence in the practice of pathology. We thank them for their selfless dedication.

View a complete list of current ABPath committee members.



## **2024 Test Development and Advisory Committees**

The TDACs are responsible for developing and reviewing the ABPath certification exam questions that assess a physician's knowledge, judgment, and skills to provide high-quality care to patients. Each committee is chaired by an ABPath Trustee and consists of recognized subject matter experts who are leaders in their field. They spend many hours throughout the year in service to our profession and certification programs.

The newest TDAC members beginning in 2025 are:

Anatomic Pathology – Sean Williamson, MD

Anatomic Pathology ABPath CertLink – Jason Jarzembowski, MD

Blood Banking / Transfusion Medicine – Yossi Schwartz, MD

Chemical Pathology – Melkon DomBourian, MD

Dermatopathology – Olayemi "Yemi" Sokumbi, MD

Forensic Pathology – Daniel Dye, MD

Management and Informatics – Rajesh Dash, MD

Medical Microbiology – Sixto Leal, MD and Christina Wojewoda, MD

Molecular Genetic Pathology – Mary-Katherine "Katie" Rudd, PhD

Neuropathology – Aivi Nguyen, MD

Pediatric Pathology – Jennifer Black, MD



Hematopathology



Medical Microbiology



Neuropathology



Molecular Genetic Pathology



Anatomic Pathology




Anatomic Pathology ABPath CertLink



Management and Informatics



Blood Banking/Transfusion Medicine



Clinical Pathology ABPath CertLink



Dermatopathology



Forensic Pathology



Pediatric Pathology



Chemical Pathology



Cytopathology



## **Continuing Certification (CC) Advisory Committee**

The CC Advisory Committee is made up of 13 volunteer diplomates with diverse backgrounds, specialties, and experience and is chaired by an ABPath Trustee, currently Dr. Julie Kingery. It is responsible for advising the ABPath Board of Trustees for continuous evaluation and improvement of Continuing Certification from a diplomate's perspective. Each member serves for three years on the Committee.



Beginning in 2025, the Committee will be referred to as the Diplomate Advisory Committee since the scope of the work goes beyond Continuing Certification, and advisement from the committee is on many aspects of board certification for diplomates.



## **Resident and Fellow Advisory Committee**

The Committee is made up of 11 pathology residents and fellows to provide feedback and suggestions for improvement to ABPath about the board certification process and ways to best support pathology residents and fellows in the certification journey. The committee is chaired by ABPath CEO, Dr. Gary W. Procop.



## CertLink\*



OUR BEST CONTRIBUTORS

#### **ABPCL Item Writers**

The ABPCL Item Writers share their expertise by writing questions (items) for the ABPath CertLink® longitudinal assessment. Their contributions have helped to enrich and refine the program. We thank them for all they do to support professional development in pathology.

We would like to acknowledge the following Item Writers for providing exceptional support to ABPCL by contributing questions for ABPath CertLink® in 2024.



Platinum Level Contributor Snehal Patel, MD Gulisa Turashvili, MD



Gold Level Contributor Barina Aqil, MD



Silver Level Contributor
Nick Lintel, MD
Ifeyinwa E. Obiorah, MD
Christine G. Roth, MD
Faisal Saeed, MD
Jatin S. Gandhi, MD

If you are a board-certified pathologist and would like to find out more, please email Colette Earnest at cearnest@abpath.org.

ABPath would like to thank Pathology Outlines for supplying images to be used in ABPCL. Pathology Outlines provides useful professional information to practicing Pathologists and laboratory personnel free of charge. We appreciate their support in lifelong learning for pathologists through ABPCL, ABPath's online longitudinal assessment platform.


## PREPARING FOR BOARD CERTIFICATION EXAMS

At the core of ABPath's mission lies our commitment to excellence in board certification in pathology. We continually strive to provide candidates with comprehensive resources and clear guidance for this important milestone in their careers.

## **Helpful Exam Resources**

The following exam resources can be found at https://abpath.org/exam-preparation/

- Exam Descriptions
- Content Specifications and Exam Blueprints
- Daily Exam Schedules
- Terminology Information
- Guidelines and Key Manuscripts
- Virtual Microscopy Practice Site
- Practice Tutorial for Certification Exams
- Sample Exam Questions





#### **Pearson VUE Professional Test Centers**

For general information on scheduling an exam appointment and what to expect at Pearson VUE Professional Test Centers visit the ABPath website.

#### **Important Dates**


Be sure to check out important dates and deadlines for Primary and Subspecialty exams. They can be found on the ABPath website at <a href="https://abpath.org/get-certified/">https://abpath.org/get-certified/</a>.

#### **General Reminders**

- Candidates' first and last names in PATHway must match the first and last names on the two forms of ID they will show to enter the exam on their scheduled day. If they do not match, notify ABPath as soon as possible.
- Candidates need to be sure their primary email address in PATHway is current. This is where they will receive important exam information from ABPath and Pearson VUE.



## **Before the Exam**



#### **Cancellation Policy**

If a candidate chooses to cancel their examinations(s) they must cancel by the cancellation date for the exam(s) for which they are registered. Please refer to the ABPath website, for cancellation dates. The full cancellation policy can be found on the ABPath website.

#### **Accommodation Requests**

All requests for accommodations, including those for nursing mothers, must be made to ABPath. Please make requests before scheduling opens for your particular exam(s). For Primary exams, contact Mary@abpath.org and for Subspecialty exams, contact Renee@abpath.org.

## TRAINING PROGRAMS INFORMATION AND RESOURCES



Click to download the PPT file

The following information and more can be found on the ABPath Program Director and Program Coordinator page.

#### **Program Performance Reports**

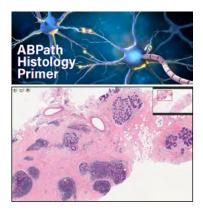
The Program Performance Reports were released in January 2025 for residents and fellows who took exams in 2024. The reports include summarized information from the previous seven years. Please review program performance reports and check for inaccuracies. If inaccuracies are noted, please contact mary@abpath.org immediately. Performance Reports cannot be corrected after Feb. 28.

#### **ABPath Booklet of Information**

The Booklet of information is the primary source for policies, procedures, and requirements for board certification in pathology. Residents and Fellows should review the booklet each year.

#### **Resident Orientation Presentation**

ABPath created a PowerPoint presentation to provide a basic overview of board certification through ABPath. We encourage Program Directors to present it to their residents during their training. The presentation is available on YouTube and as a PowerPoint presentation. Both formats can be found on the ABPath website on the Program Directors page. Complete certification requirement details can be found in the Booklet of Information.



#### **Histology Primer**

The Histology Primer offers easy-to-navigate learning modules with written text and mini-lectures with slides. At the end of each module, residents can test their knowledge with a short quiz. The Primer also offers an opportunity for them to become familiar with using virtual microscopy, the digital viewing of microscopic images, like those used in board certification exams. Resident should create their account at https://histologyprimer.abpath.org/

#### **Honor Code and Professionalism**

Applicants sign an Honor Code when applying for certification. This is a legally binding contract between the physician and the ABPath. Read and/or download the Honor Code Statement.

## **CONTINUING CERTIFICATION PROGRAM (CC) UPDATES**



## **New Diplomates**

Congratulations to the new diplomates certified in 2024! New diplomates received an email in December welcoming them to the CC Program, including ABPath Certlink®. The email was sent to the primary email address we have on file in PATHway.

For more information about the CC Program, visit the New Diplomates page on the ABPath website.

For diplomates interested in Subspecialty certification, please check the ABPath website for Subspecialty application dates and deadlines. Email reminders about application availability are not sent out. Please reference the website for important dates and deadlines.



## **CC Program Reminders**

#### **Reporting Forms**

 Reporting Forms are due for those certified in odd years on Dec 31, 2025. Reminder: you must participate in ABPCL and complete the Reporting Form to fulfill the CC Program requirements.

#### Annual fee reminder

 The CC Program fee is paid annually. Pay your annual fee of \$150 by December 31, 2025. For those certified in 2024, your first annual fee will be due in December 2025.

#### CertLink® Reminders

- Diplomates can take up to 2 sabbaticals in a 2-year reporting period, questions are not scored during a sabbatical. Contact ABPath to request a sabbatical.
- Missed quarters/unanswered questions are scored as incorrect. Scores will impact ABPCL performance.
- Non-time-limited diplomates may participate in ABPCL at no cost to the diplomate and it will not affect lifetime certification(s) nor put original certificate(s) in jeopardy of expiration.

#### **CME Reminders**

- Update on CME for ABPCL—Diplomates may claim credits for 2023 until March 31, 2025, for participation in ABPCL.
- CME for ABPCL for 2024—Diplomates can now claim credit for 2024.
   To claim credit visit the ABPath website.

## **ABMS AND CERTIFICATION INNOVATION**

ABPath CEO Dr. Gary Procop, Ms. Elysia McGowan, American Board of Dermatology, and Ms. Jennifer Michael, ABMS, presented *Beyond Recertification: Maximizing the Potential of Longitudinal Assessments* at The Institute for Credentialing Excellence #EXG2024 in Miami, FL. The presentation was very well received and sparked a lot of interest.

ABPath Staff and Trustees attended the ABMS Annual Meeting in September for discussions on Transforming Certification for Better Care, and ABPath Psychometrician Tyler Sandersfeld, PhD presented a poster on *Learning Through Longitudinal Assessment*.

## **EXAMINATION PERFORMANCE OVERVIEW**



The ABPath uses criterion-referenced scoring for its certification examinations. Setting the criterion standard for each exam is performed every 3-5 years. The number of candidates passing the examinations may not match the number of candidates certified for several reasons:

- Some AP/CP candidates, both first-time takers and repeaters, take only one portion (either AP or CP) of the examination. These candidates are not certified until both AP and CP are passed.
- Certified candidates include AP/CP candidates who passed either the AP or CP examination previously and requested single certification during the reporting year.
- 3. Certified candidates also include candidates who passed the examinations in a previous year but did not provide documentation of licensure or other required information until the reporting year.

See the ABPath Website for examination information.

## **Primary Certification Examinations**

#### **2024 Primary Examination**

		Total Candidates		Firs	st-Time T	akers		Repeate	rs
	#	# Pass	% Pass	#	# Pass	% Pass	#	# Pass	% Pass
AP	686	519	76%	551	473	86%	135	46	34%
СР	574	483	84%	527	467	89%	47	16	34%

#### **5-Year Certified Report**

Primary	2020	2021	2022	2023	2024
APCP	397	533	500	477	427
AP only	73	105	100	75	71
CP only	25	55	54	55	50
APNP	8	17	7	5	10

#### Primary Exam Pass Rates (% Pass = Spring exam pass rate)

Primary	2020 % Pass	2021 % Pass	2022 % Pass	2023 % Pass	2024 % Pass
AP only	85	82	87*	84	81
CP only	88	94	94*	94	88

<sup>\*</sup>New criterion standard applied

## **Subspecialty Certification Examinations**

**2024 Subspecialty Examinations** 

	Total Candidates			First-Time Takers			Repeaters		
	#	# Pass	% Pass	#	# Pass	% Pass	#	# Pass	% Pass
BB/TM	56	49	88	53	48	91	3	1	33
СН	1	0	0	1	0	0	-	-	-
CI	34	25	74	31	24	77	3	1	33
CY	106	87	82	93	80	86	13	7	54
DP	44	40	91	39	35	90	5	5	100
FP	67	58	87	64	56	88	3	2	67
НР	136	128	94	126	121	96	10	7	70
МВ	8	6	75	8	6	75	-	-	-
MG	56	44	79	55	44	80	1	0	0
NP	30	30	100	28	28	100	2	2	100
PP	17	14	82	16	14	88	1	0	0
FPClinMB*	-	-	-	-	-	-	-	-	-

<sup>\*</sup>FPClinMB = Focus Practice Designation-Clinical Microbiology

### **5-Year Certified Report**

Subspecialty	2020	2021	2022	2023	2024
BB/TM	39	39	29	58	49
СН	2	-	-	-	0
CI	17	27	25	17	25
CY	104	109	115	117	87
DP	34	41	43	45	40
FP	47	38	53	55	58
НР	116	108	110	133	129
МВ	6	18	10	11	6
MG	48	49	51	59	44
NP	17	11	16	21	20
PP	16	20	18	21	14
FPClinMB*	1	-	-	-	-

<sup>\*</sup>FPClinMB = Focus Practice Designation-Clinical Microbiology

**Subspecialty Examinations Pass Rates** 

Subspecialty	2020 % Pass	2021 % Pass	2022 % Pass	2023 % Pass	2024 % Pass
BB/TM	89*	81	62	97	88
СН	100	-	-	ı	0
CI	89	77	66	77	74
CY	86*	86	83	89	82
DP	95	87	93*	90	91
FP	89*	95	98	90*	87
НР	94*	94	90	94	94
MB	100	100	85*	100*	75
MG	98*	94	84	95*	79
NP	100	90	92*	96*	100
PP	89	91	82*	88	82
FPClinMB**	100	-	-	-	-

<sup>\*</sup>New criterion standard applied



<sup>\*\*</sup>FPClinMB = Focus Practice Designation-Clinical Microbiology

## **EXAMINATION DATES FOR 2025**



Exams (Pearson VUE)	<b>2025 Dates</b>						
Anatomic / Clinical Pathology							
Spring	May 12 - June 7						
Fall	October 6-20						
Subspecialty							
Blood Banking/Transfusion Medicine	September 8-27						
Chemical Pathology	September 8-27						
Cytopathology	September 8-27						
Dermatopathology	September 8-27						
Hematopathology	September 8-27						
Forensic Pathology	September 8-27						
Medical Microbiology	September 8-27						
Molecular Genetic Pathology	September 8-27						
Neuropathology	September 8-27						
Pediatric Pathology	September 8-27						
Clinical Informatics (Pearson VUE)	October						

## **FEEDBACK WELCOME**



Have an idea for the Newsletter? Want to contribute to improving ABPath CertLink®?

We welcome your feedback and ideas.

Make your certification—and your voice—count! Contact Chief Operating Officer Ty McCarthy coo@abpath.org

## **CONTACT ABPATH**



#### Main office:

One Urban Centre, Suite 690 4830 West Kennedy Boulevard Tampa, Florida 33609 Telephone: (813) 286-2444

Fax: (813) 289-5279 www.abpath.org

#### Questions may be addressed to:

questions@abpath.org

Ty McCarthy Gary Procop, M.D.
Chief Operating Officer Coo@abpath.org

#### **About the American Board of Pathology**

The mission of the American Board of Pathology, as a member of the American Board of Medical Specialties, is to serve the public and advance the profession of pathology by setting certification standards and promoting lifelong competency of pathologists. Founded in 1936, the ABPath accomplishes this mission by establishing certification and continuing certification standards and assessing the qualifications of those seeking to obtain voluntary certification in the specialty of pathology.

Stay up to date with important news and information from ABPath. Visit abpath.org and follow us on social media.

